


APPLICATION FOR CERTIFICATE OF APPROPRIATENESS (COA)

Building address 251 E. CHURCH ST.
Owner of building MADELINE PETERS Phone
Owner's email & mailing address
Applicant DAN AUCT Phone:
Applicant's email & mailing address
Street and Number 251 E. CHURCH BETHLEHEM State PA Zip Code 18018
APPLICANT MUST ATTEND MEETING FOR CASE TO BE HEARD.
<u>USE THE CHECKLIST ON THE BACK OF THIS APPLICATION TO ENSURE YOUR SUBMISSION IS COMPLETE.</u>
Historic & Architectural Review Board – Application form, photographs, and drawings must be submitted 2 weeks prior to the regular scheduled meeting in order to be placed on the agenda for the next meeting.
South Bethlehem & Mount Airy Historic Conservation Commission - Application form, photographs, and drawings must be submitted 2 weeks prior to the regular scheduled meeting in order to be placed on the agenda for the next meeting.
1. PHOTOGRAPHS - Photographs of your building and neighboring buildings <u>must accompany</u> your application.
2. TYPE OF WORK PROPOSED - Check all that apply. Please bring any samples or manufactures specifications for
products you will use in this project.
Trim and decorative woodwork Skylights
Siding and Masonry Metal work
Roofing, gutter and downspout Light fixtures
Windows, doors, and associated hardware Signs
Storm windows and storm doors Demolition
Shutters and associated hardware Other GATE
Paint (Submit color chips – HARB only)
3. DRAWINGS OF PROPOSED WORK – Required drawings <u>must accompany</u> your application. Please submit <u>ONE</u>
ORIGINAL AND TEN (10) COPIES OF DRAWINGS, PHOTOGRAPHS, APPLICATION FORM, AND ANY
<u>SPECIFICATIONS</u>
Alteration, renovation, restoration (1/4 or 1 8"=1"0" scale drawings required IF walls or openings altered.)
New addition (1/4" or 1/8"=1'0" scale drawings: elevations, floor plans, site plan)
New building or structure (1/4" or 1/8"=1"0" scale drawings: elevations, floor plans, site plan)
Demolition, removal of building features or building (1/4" or 1/8"=1'0" scale drawings: elevation of remaining site
and site plan)
A scale drawing, with an elevation view, is required for all sign submittals
4. DESCRIBE PROJECT - Describe any work checked in #2 and #3 above. Attach additional sheets as needed. ERECT A WOODEN GATE (3 FEET WIDE BY 6 FEET HIGH) AT THE BACK OF MY HOUSE
GATE WILL REQUIRE TWO WOOD FENCE POSTS
5. APPLICANT'S SIGNATURE DATE 7/23/2019











CHURCH ST.

E. CHURCHS 253 PROPERTY E CHURCH ST.

2-4x4 was FENCE PSTS 1-3'x6' wassen GATE